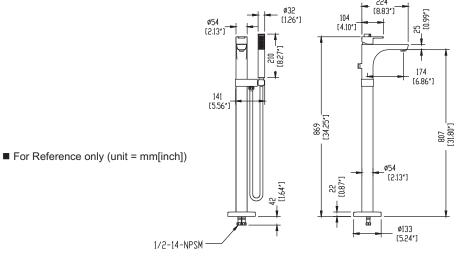


Model # 7500 FREE STANIDNG ROMAN TUB FILLER



DIMENSIONS



TECHNICAL DETAILS

Please read the followings before installing and usage.

1 Description

- Metal handle
- Solid brass construction
- Ceramic disc Cartridge
- ●Plastic shower head

2 Technique Parameter

Parameter	Water	Water
Market	Pressure	Temperature
ASME A112.18.1/ CSA B125.1	20-80PSI	

3 Certificate



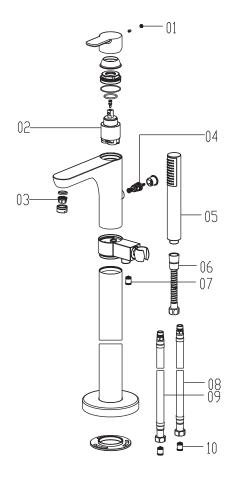
4 Surface maintenance

Remove any surface dirt and film using clean water and cotton cloth. Spray cleaner such as mild liquid detergents, clear liquid glass cleaner, non-acidic and fully dissolved powder cleaners or non-abrasive liquid polishers on the rag to clean the faucet surface.

Once clean, rinse faucet again with clear water to thoroughly remove cleaner and dry with soft cotton cloth.

EXPLODED DRAWING

Please read the followings before installing and usage.

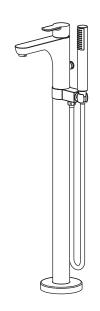


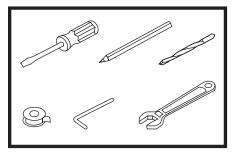
NO. Description		Part No. G	ty
01	CAP	CTCP0072	1
02	CARTRIDGE	ATBA0260	1
03	FLOW REGULATOR	CTQP0054	1
04	DIVERTER	ATBA0221	1
05	SHOWER	ATBE0121	1
06	HOSE	ATBP0412	1
07	CHECKSTOP	ATBA4027	1
08	HOSE(COLD)	ATBP0460-2D	1
09	HOSE(HOT)	ATBP0460-2R	1
10	CHECKSTOP	ATBA0243	1

■ Notes: For reference only. We reserve the right to make changes without any notice.



Installation Instructions Cheviot Installation Instructions Free Stanidng Roman Tub Filler





OFF

