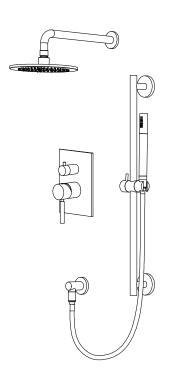


100.3350 | Two Output Shower W/ Rain Head, Hand Held & Slide Bar



COMPONENTS

HS1002SA
HS1002A
UF.2100T
PBV.1005A
HS1004H
100.5502
HS1002A
Shower Arm
Shower Head
Shower Trim
Hand Held
Wall Elbow

• SP.150EM - 1.5m Hose • 100.601001A - Slide Bar

SHOWER VALVE:

- Pressure balance shower valve
- Valve includes service stops
- Lift bottom handle to control volume
- Turn left for hot, right for cold
- Top handle controls water diversion
- 1/2" NPT

SHOWER HEAD:

- Solid brass construction
- 1.8 GPM flow rate

HAND HELD W/ SLIDE BAR & ELBOW:

- Solid Brass construction
- Hand held flow rate = 1.8 GPM
- 1/2" female NPT elbow connection
- With back flow prevention check valve

STANDARDS:

• ASME A112.18.1 / CSA B125.1

See individual component specification sheets on following pages for further details.

Legislation Compliance





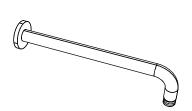
HS1002SA | Round Shower Arm - 300mm - 12"

SPECIFICATIONS:

- Solid Brass Shower Arm
- With Sliding Flange

FAST SHIP FINISHES:

• Chrome - HS1002SACP / Brushed Nickel - HS1002SABN



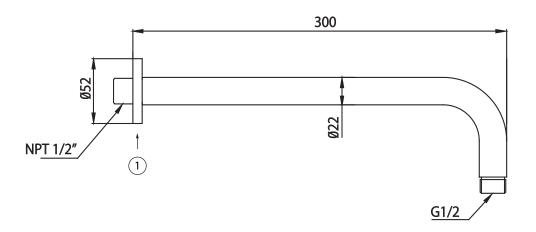
Legislation Compliance



ZeroDrip Technology



Technical Diagram



Part Number Guide:

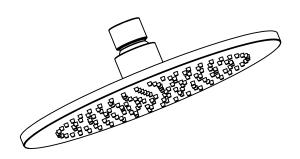
Tlange - HS1002SA-1253CP - Chrome HS1002SA-1253BN - Brushed Nickel

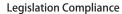


HS1002A | 8" Brass Shower Head

SPECIFICATIONS:

- Solid Brass Shower Head
- Scrub rubber nozzles to easily clean water sediment
- 1.8 GPM Flow Rate



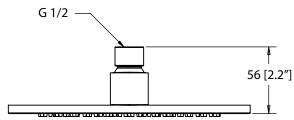




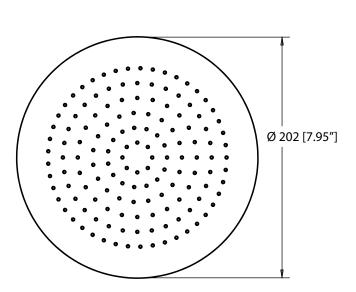
ZeroDrip Technology



Technical Diagram

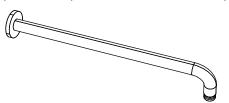


recillical Diagram




MATCHING SHOWER ARMS:

1) HS1012SA (16" Wall Mount Shower Arm)



2) HS1002SA (12" Wall Mount Shower Arm)



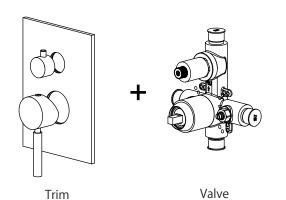
3) 100.12CSA (10" Ceiling Mount Shower Arm)





UF.2100 | Tub / Shower Trim Set With Pressure Balance Valve & 2-Way Diverter with Integrated Volume Control





SPECIFICATIONS:

- Includes Pressure balance valve (PBV1005A**) w/ service stops
- Lift Handle to control volume. Turn left for hot, right for cold.
- Small knob controls 2-way water diversion
- Pressure Balance Valve Flow Rate 5.5 GPM @ 60 PSI
- Extension Available PBV.2100E**

FAST SHIP FINISHES:

• Chrome - UF.2100CP / Brushed Nickel - UF.2100BN

** Denotes Finish (CP, BN, etc.)

[UF.2100T**]

Legislation Compliance

[PBV1005A**]

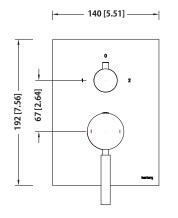


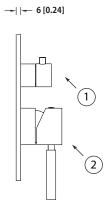
ZeroDrip Technology

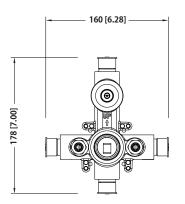


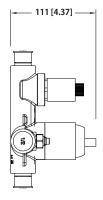
See Spec Sheet For PBV1005A For Detailed Information On Valve.

Technical Diagram

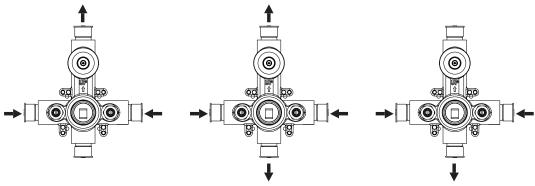








Water Diversion Diagram



Diverter Position = Left

Diverter Position = Middle

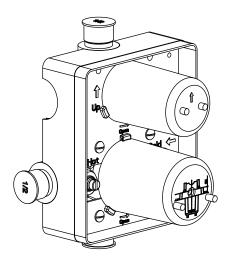
Diverter Position = Right



Universal Fixtures ™

PBV1005A | Pressure Balance Valve With Integrated 2-Way Diverter Page 1 of 2





SPECIFICATIONS:

- Lift Handle to control volume. Turn left for hot, right for cold.
- Knob controls 2-way water diversion shared output.
- Pressure Balance Valve Flow Rate 5.5 GPM @ 60 PSI

FAST SHIP FINISHES:

• Chrome - PBV1005ACP / Brushed Nickel - PBV1005ABN /

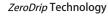
STANDARDS:

• ASME A112.18.1 / CSA B125.1

WARRANTY:

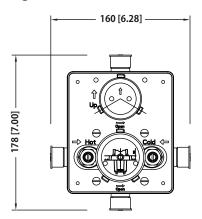
• Limited lifetime warranty to the original consumer purchaser against finish and workmanship

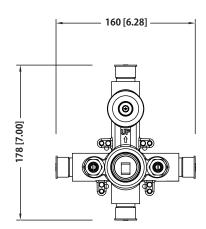
Legislation Compliance

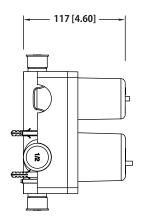


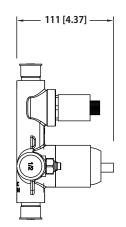


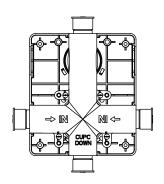


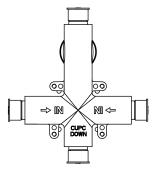














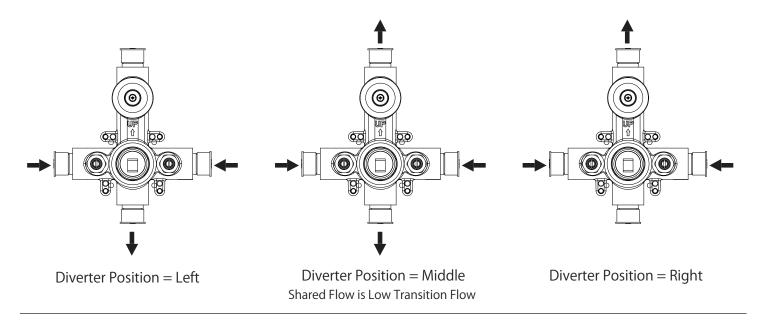


Universal Fixtures ™

PBV1005A | Pressure Balance Valve With Integrated 2-Way Diverter Page 2 of 2




Water Diversion Diagram





HS1004H | Solid Brass Hand Shower



SPECIFICATIONS:

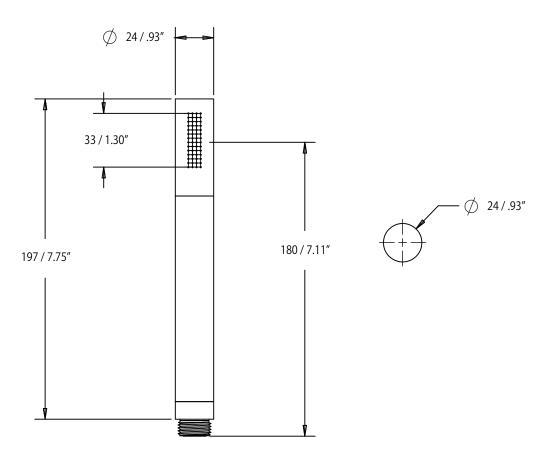
- Solid Brass Construction
- 1.8 GPM Flow Rate
- With back flow prevention check valve

Legislation Compliance



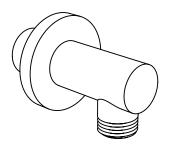
ZeroDrip Technology







100.5502 | Wall Elbow



SPECIFICATIONS:

- Solid Brass construction
- 1/2" female connection with adjustment
- Includes check valve with back-flow prevention

FAST SHIP FINISHES:

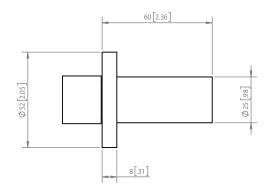
• Chrome - 100.5505CP / Brushed Nickel - 100.5505BN

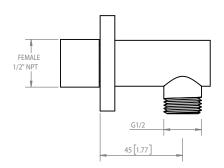
Legislation Compliance

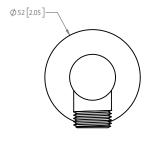


ZeroDrip Technology





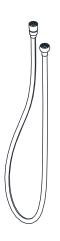








SP.150EM | Easy Maneuver Hose



SPECIFICATIONS:

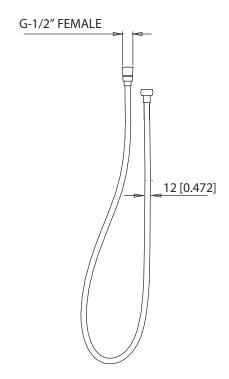
- Stainless steel construction
- G-1/2" connection
- 1.5m length

Legislation Compliance



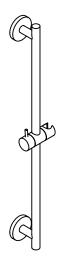
ZeroDrip Technology







100.601001A | Slide Bar



SPECIFICATIONS:

• Easy front of wall installation

FAST SHIP FINISHES:

• Chrome - 100.601003ACP / Brushed Nickel - 100.601003ABN

Legislation Compliance



ZeroDrip Technology



