

See Spec Sheet For PBV1005AS For Detailed Information On Valve.

145.2200 | 1-way Shower Trim Set With Pressure Balance Valve







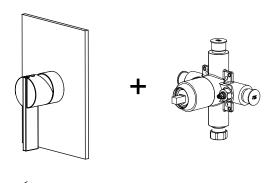
- Includes Pressure balance valve (PBV1005AS**) w/ service stops
- Lift Handle to control volume. Turn left for hot, right for cold.
- All Parts replaceable from front of valve
- Pressure Balance Valve Flow Rate 5.5 GPM @ 60 PSI
- Extension Available PBV.E185**

FAST SHIP FINISHES:

• Chrome - 145.2200CP

STANDARDS:

• ASME A112.18.1 / CSA B125.1



** Denotes Finish (CP Or BN)

Trim

[145.2200T**]



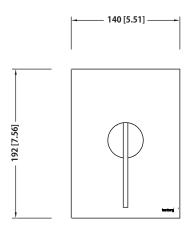


ZeroDrip Technology



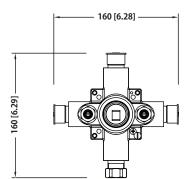
- 6 [0.24]

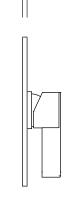
Technical Diagram

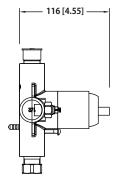


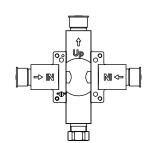
Valve

[PBV1005AS**]





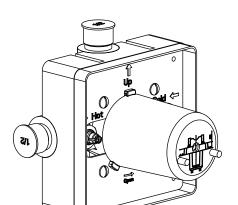






PBV1005AS | Single Control Pressure Balance Valve Page 1 of 2





SPECIFICATIONS:

- Lift Handle to control volume. Turn left for hot, right for cold.
- Pressure Balance Valve Flow Rate 5.5 GPM @ 60 PSI

FAST SHIP FINISHES:

• Chrome - PBV1005ASCP / Brushed Nickel - PBV1005ASBN

STANDARDS:

• ASME A112.18.1 / CSA B125.1

WARRANTY:

• Limited lifetime warranty to the original consumer purchaser against finish and workmanship

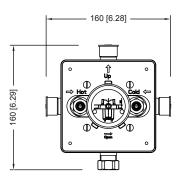
Legislation Compliance

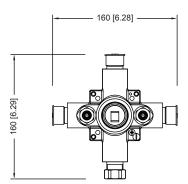


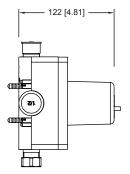


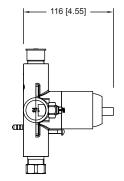


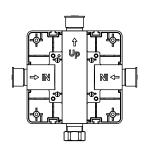
Technical Diagram

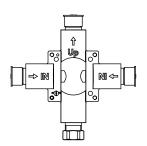










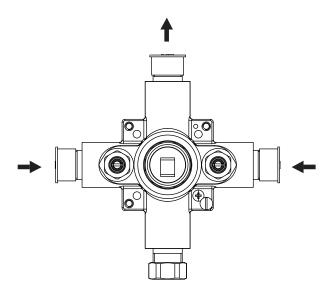




PBV1005AS | Single Control Pressure Balance Valve Page 2 of 2







Extension Kits

(a) Temperature Handle Extension - PBV.E185CP - Chrome PBV.E185BN - Brushed Nickel