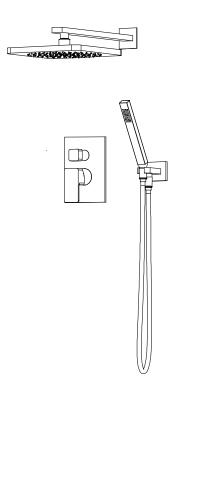




## 196.3300 | Two Output Shower W/ Rain Head & Hand Held



### COMPONENTS

- HS1050
- 15" Shower Arm - 10" Shower Head • HSB.10C
  - Shower Trim
- 196.2100T • PBV.1005A - Shower Valve
- Hand Held • HS1006H
- SP.150EM
  - 1.5m Hose
- HS8007 - Elbow w/ Holder

#### SHOWER VALVE:

- Pressure balance shower valve
- Valve includes service stops
- Lift bottom handle to control volume
- Turn left for hot, right for cold.
- Top handle controls water diversion
- 1/2" NPT

#### SHOWER HEAD:

- Solid brass construction
- 1.8 GPM flow rate

STANDARDS:

• ASME A112.18.1 / CSA B125.1

See individual component specification sheets on following pages for further details.

Legislation Compliance









## HS1050 | Square Shower Arm - 15"

# 

- SPECIFICATIONS:
- Solid Brass Shower Arm
- With Fixed Flange

#### FINISHES :


Chrome - HS1050CP / Brushed Nickel - HS1050BN

Legislation Compliance





ZeroDrip Technology









## HSB.10C | 10" Brass Shower Head



- Solid Brass Shower Head
- Scrub rubber nozzles to easily clean water sediment
- 1.8 GPM Flow Rate
- 200 Nozzles
- Use with HS1050 Shower Arm

Legislation Compliance



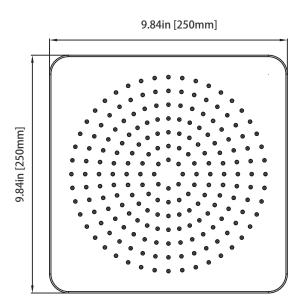
ZeroDrip Technology

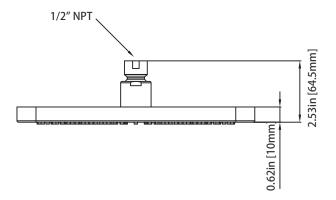


#### **Technical Diagram**

#### MATCHING SHOWER ARM:

1) HS1050 (15" Wall Mount Shower Arm)









## 196.2100T | Tub / Shower Trim

#### SPECIFICATIONS:

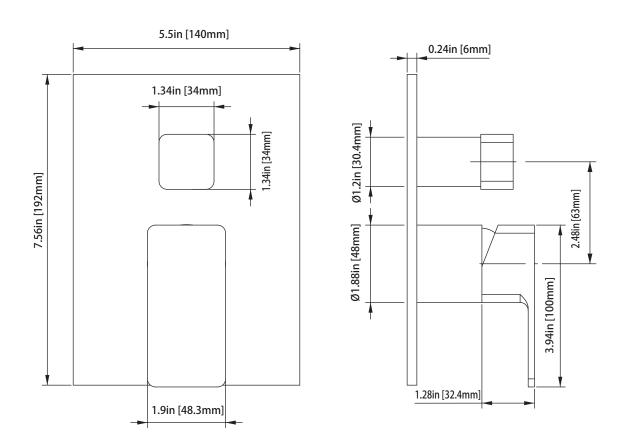
- Solid brass construction
- Valve not included- trim only
- Lift Handle to control volume. Turn left for hot, right for cold.
- Small knob controls 2-way water diversion

Legislation Compliance











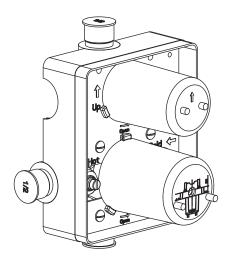




ТΜ

UPC

## PBV1005A | Pressure Balance Valve With Integrated 2-Way Diverter Page 1 of 2



#### SPECIFICATIONS:

- Lift Handle to control volume. Turn left for hot, right for cold.
- Knob controls 2-way water diversion shared output.
- Pressure Balance Valve Flow Rate 5.5 GPM @ 60 PSI

#### FAST SHIP FINISHES :

Chrome - PBV1005ACP / Brushed Nickel - PBV1005ABN /

#### STANDARDS:

• ASME A112.18.1 / CSA B125.1

#### WARRANTY:

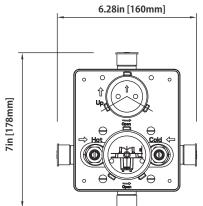
• Limited lifetime warranty to the original consumer purchaser against finish and workmanship

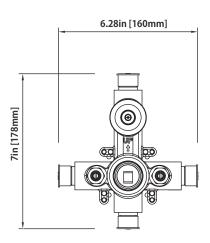
Legislation Compliance

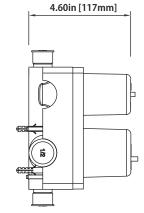


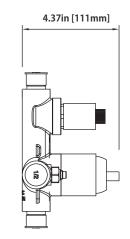


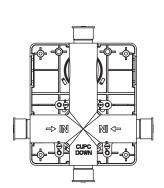
ZeroDrip Technology

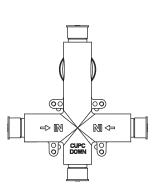














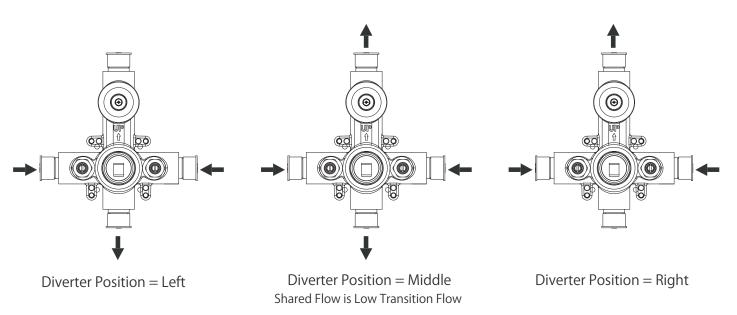




UPC

## PBV1005A | Pressure Balance Valve With Integrated 2-Way Diverter Page 2 of 2

### Water Diversion Diagram









тм

## HS1006H | Solid Brass Hand Shower

#### SPECIFICATIONS:

- Solid Brass Construction
- 1.8 GPM Flow Rate
- With back flow prevention check valve

 Legislation Compliance
 ZeroDrip Technology

 Technical Diagram
 0.63in [16mm]

 Image: Compliance
 Image: Compliance

 Image: Compliance
 Image: Compliance







тм

## SP.150EM | Easy Maneuver Hose

#### **SPECIFICATIONS:**

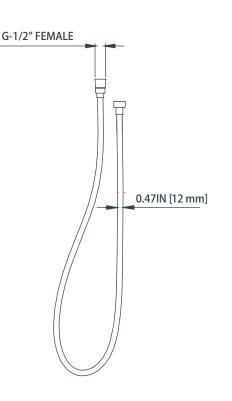
- Stainless steel construction
- $\cdot$  G-1/2" connection
- 1.5m length

Legislation Compliance





ZeroDrip Technology



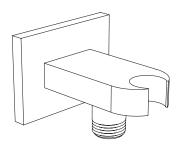






ТΜ

## HS8007 | Wall Elbow With Holder Combo



#### SPECIFICATIONS:

- Solid Brass Construction
- Includes Check Valve with back flow prevention.

#### FAST SHIP FINISHES :

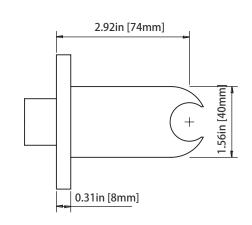
Chrome - HS8007CP / Brushed Nickel - HS8007BN

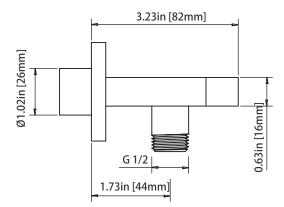
Legislation Compliance

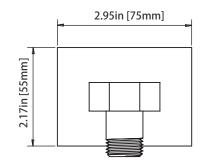




#### **Technical Diagram**







Critical Dimensions in Inches [mm]