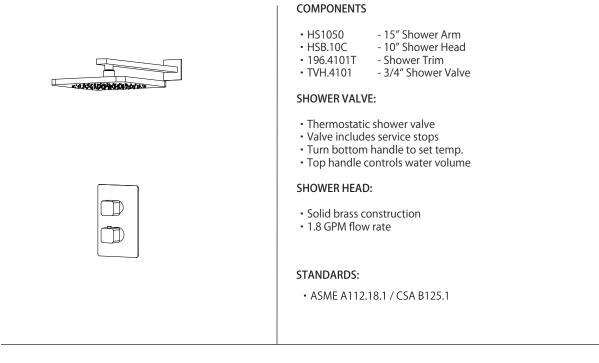


196.7000 | Single Output Shower W/ Rain Head



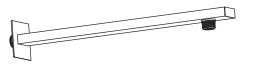
See individual component specification sheets on following pages for further details.







HS1050 | Square Shower Arm - 15"



- SPECIFICATIONS:
- Solid Brass Shower Arm
- With Fixed Flange


FINISHES :

Chrome - HS1050CP / Brushed Nickel - HS1050BN

Legislation Compliance



Technical Diagram









HSB.10C | 10" Brass Shower Head

η



- Solid Brass Shower Head
- · Scrub rubber nozzles to easily clean water sediment
- 1.8 GPM Flow Rate
- 200 Nozzles
- Use with HS1050 Shower Arm

Legislation Compliance



ZeroDrip Technology

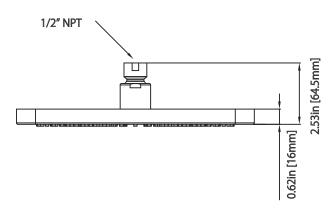
Technical Diagram

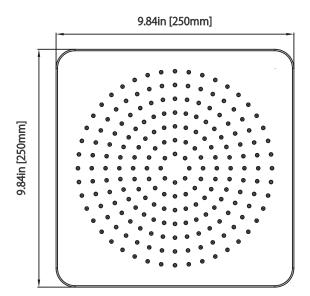
ĽŚ

MATCHING SHOWER ARM:

1) HS1050 (15" Wall Mount Shower Arm)







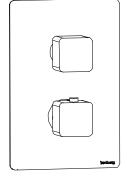




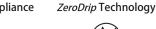
196.4000T | Thermostatic Shower Trim

SPECIFICATIONS:

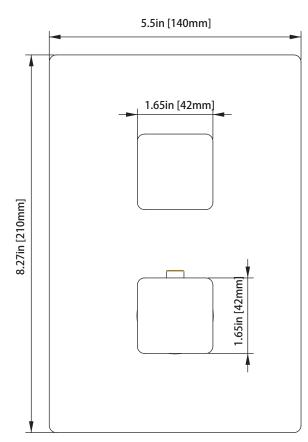
- Solid Brass construction
- Valve not included trim only
- Turn bottom handle to control temperature.
- Turn top handle to divert water & control volume

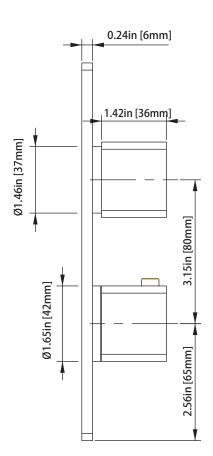






Technical Diagram











UPC

TVH.4101 | 3/4" Thermostatic Valve With Volume Control age 1 of 2



• Turn bottom knob to control temperature.

ZeroDrip Technology

- Turn top knob to control water flow.
- Thermostatic Valve Flow Rate 13.0 GPM @ 60 PSI

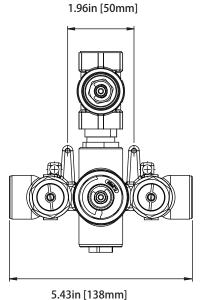
STANDARDS:

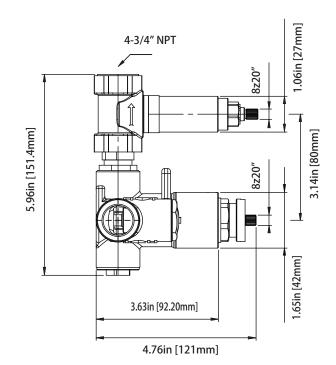
• ASME A112.18.1 / CSA B125.1

Legislation Compliance



Technical Diagram









Universal Fixtures [™]

UPC

TVH.4101 | 3/4" Thermostatic Valve With Volume Controlage 2 of 2

