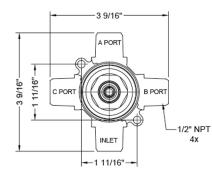
3-way Diverter Valve Volume Control with Shared Function & Shut Off Model #:J-20689

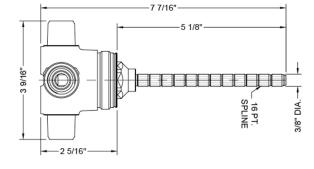
FEATURES:

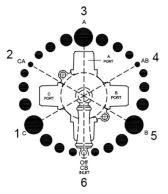
- J-20689 three way diverter consists of inlet for water & three outlets. Valve has shared output capabilities. For example shower and handshower operating at the same time. See table for operations.
- Valve has built-in volume control to turn water on & off
- ¹/₂" NPT male fittings
- Ceramic cartridge
- 5" long stem & escutcheon nipple for deep wall installations can be cut to length
- 12 GPM flow @ 60 PSI

AVAILABLE FINISHES:

SPECIFICATION DRAWING:







VALVE OPERATION

Lever Position	Output
1	C Port
2	A + C Port
3	A Port
4	A + B Port
5	B Port
6	Off



JACLO. Confidence from start to finish.