
Pressure Balance Cycling Valve Model #: J-CSV

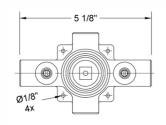


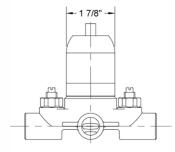
FEATURES:

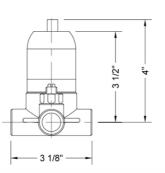
- Pressure balance valve mixes hot & cold water
- Anti-scald protection
- Rotating the handle counter clockwise turns on the water &controls the water temperature
- Ceramic cartridge
 1/2" NPT female ports
- 5.2 GPM flow @ 60 PSI
- Extension kit available for deep wall installations, J-CSV-EXTdesignate finish
- Works well with low water pressure

AVAILABLE FINISHES:

SPECIFICATION DRAWING:







WATER ON/OFF AND TEMPERATURE CONTROL ROTATE LEVER FULL ON

