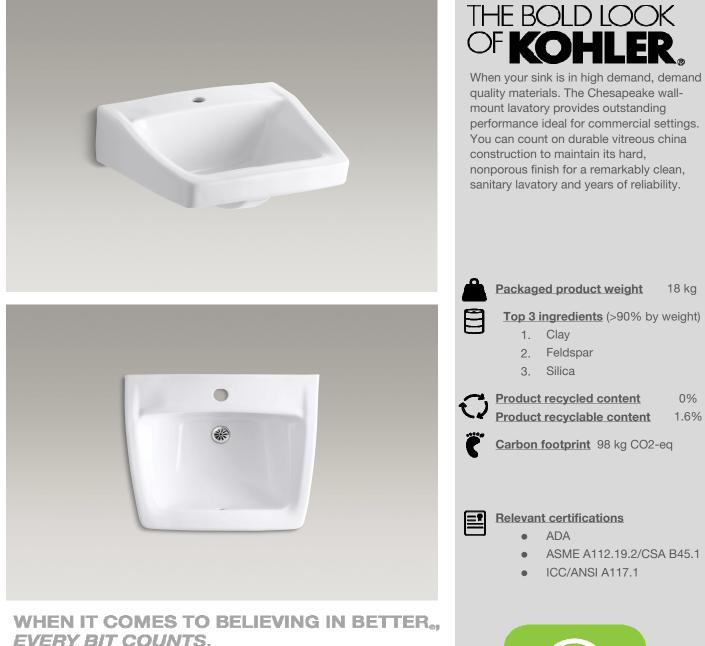
# Chesapeake<sup>™</sup> K-1722

19-1/4" x 17-1/4" wall-mount/concealed arm carrier bathroom sink with single faucet hole

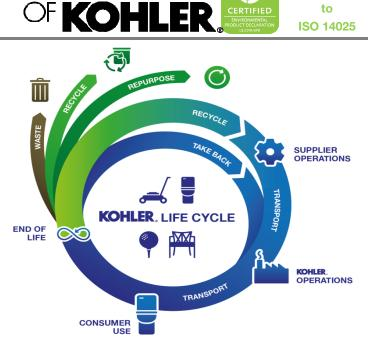


We believe that the path to a better place is a constant endeavor. Every day nearly 30,000 Kohler associates worldwide are moving forward. And we believe positive steps, big or small, ours or yours, are worth celebrating and sharing.



Chesapeake<sup>™</sup> K-1722 Vitreous Sanitary Ceramic Ware

This document is an environmental product declaration (EPD) in accordance with ISO 14025. EPDs rely on Life Cycle Assessment (LCA) to provide information on a number of environmental impacts of products over their life cycles. At Kohler, we believe that the path to a better place is a constant endeavor. Our Design for Environment program, embedded within the Kohler New Product Development culture, considers environmental impact at each stage of a product's existence - from the activities of our suppliers through the end of the product's useful life. When we design products with the environment in mind, we believe that every choice counts.



According

to

THE BOLD LOOK

PROGRAM OPERATOR	UL Environment					
DECLARATION HOLDER	Kohler					
DECLARATION NUMBER	4786429138.128.1					
DECLARED PRODUCT	Chesapeake™ K-1722					
REFERENCE PCR	PCR for Building-Related Products and Services. Adapted for UL Environment from the range of Environmental Product Declarations of Institute Construction and Environment e.V. (IBU). Part A: Calculation Rules for the Life Cycle Assessment and Requirements on the Project Report. Part B: Requirements on the EPD for Sanitary Ceramics					
DATE OF ISSUE	16-Aug-17					
PERIOD OF VALIDITY	5 Years					
CONTENTS OF THE DECLARATION	about building physics d the material's origin acturing ions					
The PCR review was conducted I	ру	The Independent Expert Committee, SVR				
This declaration was independent 14025 by Underwriters Laborator	tly verified in accordance with ISO ies	Jund hickobse				
INTERNAL	EXTERNAL	UL Environment				
This life cycle assessment was in with ISO 14044 and the reference	dependently verified in accordance PCR by	Thomas Gloria, Life-Cycle Services, LLC				

1 Exclusions: EPDs do not indicate that any environmental or social performance benchmarks are met, and there may be impacts that they do not encompass. LCAs do not typically address the site-specific environmental impacts of raw material extraction, nor are they meant to assess human health toxicity. EPDs can complement but cannot replace tools and certifications that are designed to address these impacts and/or set performance thresholds, e.g., Type 1 certifications, health assessments and declarations, environmental impact assessments, etc. Accuracy of Results: EPDs regularly rely on estimations of impacts, and the level of accuracy in estimation of effect differs for any particular product line and reported impact. Comparability: EPDs are not comparative assertions and are either not comparable or have limited comparability when they cover different life cycle stages, are based on different product category rules or are missing relevant environmental impacts. EPDs from different programs may not be comparable.



**Chesapeake™ K-1722** Vitreous Sanitary Ceramic Ware



According to ISO 14025

#### **Product Definition and Information**

#### **Product Description**



Chessapeake Wall-Mounted Bathroom Sink shall be made from premium materials that wtithstand highvolume usage. Sink shall be constructed of vitreous china. Sink shall be 19-1/4" in length and 17-1/4" in width. Sink shall have wall-mount installation and ledge-back. Sink shall be drilled for concealed arm carrier and includes wall hanger. Faucet not included.

#### **Applications and Uses**

- Faucet not included
- Wall Mount Installation
- Ledge-back
- Includes wall hanger
- Drilled for concealed arm carrier

#### **Product Standards, Approvals and Certifications**

Specified model meets or exceeds the following:

- ADA
- ASME A112.19.2/CSA B45.1
- ICC/ANSI A117.1



#### **Base Material Content of the Product**

Material	Function	Quantity (% By Weight)	
Clay	Slip and Glaze Ingredient	45-55	
Feldspar	Slip and Glaze Ingredient	25-35	
Silica	Slip and Glaze Ingredient	10-20	
Balance	Miscellaneous Hardware and Packaging	5-10	



## Environment

Chesapeake<sup>™</sup> K-1722 Vitreous Sanitary Ceramic Ware THE BOLD LOOK OF **KOHLER** 

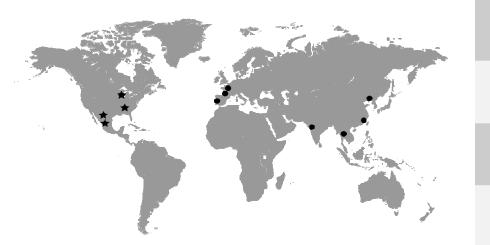
According to ISO 14025

### **Kohler Operations**

#### Manufacturing Process Description

The body of vitreous ceramic sanitary ware is manufactured by casting slip - a mixture of water, clay, feldspar and silica - into a reusable mold. The cast body is partially dried, sprayed with an aqueous glaze mixture, and fired in a kiln to vitrify the product. An inspection process follows that ensures a singular high level of product quality. Finally, the ware is fitted with non-vitreous components, packaged and shipped.

#### **Manufacturing Locations**



Kohler Plant Kohler, Wisconsin

**Spartanburg Plant** Spartanburg, South Carolina

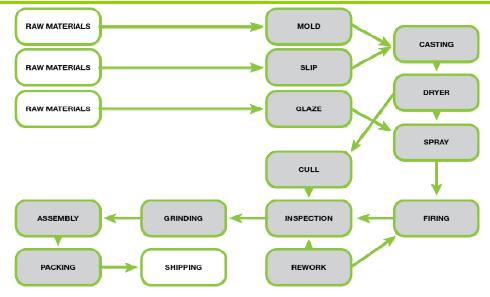
CERTIFIED

**Brownwood Plant** Brownwood, Texas

Monterrey Plants I, II Monterrey, Mexico

Kohler manufacturing locations with completed SKU-specific Environmental Product Declarations
 = other Kohler manufacturing locations with SKU-specific Environmental Product Declarations in process
 Not all products are produced in all plants. EPDs for specific models only include data from plants in which they are produced.

#### **Manufacturing Process**





## Environment

Chesapeake<sup>™</sup> K-1722 Vitreous Sanitary Ceramic Ware



Health, Safety and Environmental Aspects during Production

Kohler Co. has established program management guidelines for safety, accident prevention and environmental performance. These systems enable Kohler Co. operations to achieve world-class performance: Kohler Safety Management System (KSMS) and Kohler Environmental Management System (KEMS). The management systems are based on best management practices, and the application of these programs consistently delivers significant results. Some Kohler Co. locations have elected the additional step of becoming certified to OHSAS 18001 and/or ISO 14001.

#### **Packaging**

Vitreous ware is packaged primarily with double-wall corrugated containerboard. When utilized, white exterior wrapping is manufactured with an Elemental Chlorine Free (ECF)/Totally Chlorine Free (TCF) bleaching process. Other packaging materials can include expanded polystyrene (EPS), low density polyethylene bags (LDPE) and honeycomb paperboard blocking.

Corrugated containerboard and honeycomb blocking are 100% recyclable, and collection is available in most municipalities. Other materials are typically recyclable; however, this is dependent on local availability of collection programs.

## Consumer Use

#### **Conditions of Use**

The majority of product use phase environmental impacts for vitreous ceramic sanitary ware are related to water throughput. It is important to note that water use impacts are assigned to the device that controls water flow rate. For example, a lavatory sink EPD will not include these impacts, as water consumption is controlled by the faucet that is paired with it. Similarly, a toilet bowl EPD will not include water use impacts, as the tank or flushometer it is paired with provides this function. However, a one-piece toilet with integrated tank and bowl will include water use impacts within its EPD.

#### **Reference Service Life**

Commercial lavatories and sinks are assumed to remain in service for 20 years.

#### **Cleaning and Maintenance**

Commercial lavatories and sinks are assumed to require 365 cleanings per year with 10 ml of 1% sodium lauryl sulfate solution. These impacts are included within the product use stage of the LCA.

#### $\sim$ End of Life

#### **Recycle or Reuse**

Collection and processing for vitreous product beneficial reuse at end-of-life is possible, but not widely available at the present time.

#### **Disposal**

The KOHLER® LCA model assumes the vitreous portion of the product is disposed of in a municipal landfill. Accessory and packaging materials are modeled as landfilled or recycled, depending on typical rates within the United States.



Chesapeake<sup>™</sup> K-1722

Vitreous Sanitary Ceramic Ware

## Life Cycle Assessment

#### Description of Declared or Functional Unit

The functional unit represented here is a single lavatories and sink including the associated packaging and accessories.

To express these impacts in terms of 1 metric ton of product, multiply each result by 55.9.

#### **Cut-off Criteria**

.....

This LCA is in compliance with the cutoff criteria specified in the PCR, as no known processes were excluded from this assessment outside of the specific items listed within the "System Boundary" section below.

THE BOLD LO(

OF **KOH** 

According

to ISO 14025

#### Allocation

Impacts are allocated to individual products with a unit process approach. Typically, product mass is used to build the impact allocation factors. Product-specific quality data is also employed to match impacts to products.

#### **Background Data**

Primary manufacturing data was collected directly from Kohler Co. vitreous manufacturing operations for calendar year 2013. Secondary (supply chain) data was taken from the U.S.-Ecoinvent v2.2 database.

#### **Data Quality**

Primary manufacturing data was collected directly from process experts for the five Kohler vitreous plants within North America. Wherever secondary data is used, the study adopts critically reviewed data for consistency, precision and reproducibility to limit uncertainty. The data sources used are complete and representative of North America in terms of the geographic and technological coverage and are a recent vintage (i.e., less than ten years old). Any deviations from these initial data quality requirements for secondary data are documented in the critically reviewed LCA report.

Secondary data primarily references the U.S.-ecoinvent v2.2 database. This database is widely distributed throughout the United States and is referenced within the LCA community. All ecoinvent datasets have been critically reviewed.

When a product is produced at more than one plant, impacts are weighted by unit volume to produce a single result.



Chesapeake<sup>™</sup> K-1722

Vitreous Sanitary Ceramic Ware



According to ISO 14025

#### **System Boundaries**

Pro	duct St	age		truction ss Stage			Us	e Stag	e			End of Life Stage			Benefits and Loads Beyond the System Boundaries	
Raw material supply	Transport	Manufacturing	Transport from gate to the site	Construction/ installation process	Use	Maintenance	Repair	Replacement	Refurbishment	Operational energy use	Operational water use	Deconstruction /demolition	Transport	Waste processing	Disposal	Reuse- Recovery- Recycling potential
A1	A2	A3	A4	A5	B1	B2	B3	B4	B5	B6	B7	C1	C2	C3	C4	D
Х	Х	Х	Х	Х	Х	Х	Х	Х	Х	Х	Х	Х	Х	Х	Х	MND

Description of the System Boundary Stages Corresponding to the PCR

(X = Included; MND = Module Not Declared)

#### **LCA Modeling Scenarios**

Transport from gate to the building site (A4)						
Name	Value	Unit				
Liters of fuel	38	l/100 km				
Transport distance	853	km				
Capacity utilization (including empty runs)	89	%				
Gross density of products transported	-	kg/m <sup>3</sup>				
Capacity utilization volume factor	89	-				

Installation into the building (A5)						
Name	Value	Unit				
Auxiliary	-	kg				
Water consumption	-	m³				
Other resources	-	kg				
Electricity consumption	-	kWh				
Other energy carriers	-	MJ				
Material loss	-	kg				
Output substance following waste treatment on-site	-	kg				
Dust in the air	-	kg				
VOC in the air	-	kg				

Use phase reference (B1)						
Name	Value	Unit				
Flushes/day/person	N/A	-				
Reference service life (RSL)	20	years				

Maintenance (B2)						
Name	Value	Unit				
Information on maintenance	-	-				
Maintenance cycle (cleaning)	7300	Number/RSL				
Water consumption	-	m <sup>3</sup>				
Auxiliary	-	kg				
Other resources (cleaning product)	73	kg				
Electricity consumption	-	kWh				
Other energy carriers	-	MJ				
Material loss	-	kg				

Repair (B3)						
Name	Value	Unit				
Information on the repair process	-	-				
Information on the inspection process	-	-				
Repair cycle	-	Number/RSL				
Water consumption	-	m³				
Auxiliary	-	kg				
Other resources	-	kg				
Electricity consumption	-	kWh				
Other energy carriers	-	MJ				
Material loss	-	kg				

Replacement (B4)/Refurbishment (B5)					
Name	Value	Unit			
Replacement cycle	-	Number/RSL			
Electricity consumption	-	kWh			
Liters of fuel	-	l/100 km			
Replacement of worn parts	-	kg			

Operational energy use (B6) and water use (B7)					
Name	Value	Unit			
Water consumption	-	m³/p/RSL			
Electricity consumption	-	kWh			
Other energy carriers	-	MJ			
Equipment output	-	kW			

End of life (C1-C4)							
Name	Value	Unit					
Collected separately	2	kg					
Collected as mixed construction waste	15	kg					
Reuse	-	kg					
Recycling	2	kg					
Energy recovery	-	kg					
Landfilling	15	kg					



Chesapeake<sup>™</sup> K-1722

Vitreous Sanitary Ceramic Ware



According to ISO 14025

#### **Results of the Assessment**

TRACI 2.1 Impact Assessment						
Parameter	Parameter	Value	Unit			
GWP	Global warming potential	98	kg CO <sub>2</sub> -Eq.			
ODP	Depletion potential of the stratospheric ozone layer	1.42E-05	kg CFC-11 Eq.			
AP Air	Acidification potential for air emissions	0.31	kg SO <sub>2</sub> -Eq.			
EP	Eutrophication potential	0.13	kg N-Eq.			
SP	Smog formation potential	4.14	kg O <sub>3</sub> -Eq.			

Parameter	Parameter	Value	Unit
GWP	Global warming potential	98	kg CO <sub>2</sub> -Eq.
ODP	Depletion potential of the stratospheric ozone layer	1.14E-05	kg CFC-11 Eq.
AP Air	Acidification potential for air emissions	0.31	kg SO <sub>2</sub> -Eq.
EP	Eutrophication potentials	0.08	kg (PO <sub>4</sub> ) <sup>3</sup> -Eq.
POCP	Formation potential of tropospheric ozone	0.018	kg ethane-Eq.
ADP elements	Abiotic depletion potential for non-fossil resources	0.77	kg Sb-Eq.
ADP fossil fuels	Abiotic depletion potential for fossil resources	1513	MJ, calorific value

Resource Use			
Parameter	Parameter	Value	Unit
PERE	Renewable primary energy as energy carrier	68	MJ, lower calorific value
PERM	Renewable primary energy resources as material utilization	0.31	MJ, lower calorific value
PERT	Total use of renewable primary energy resources	68	MJ, lower calorific value
PENRE	Nonrenewable primary energy as energy carrier	1585	MJ, lower calorific value
PENRM	Nonrenewable primary energy as material utilization	147	MJ, lower calorific value
PENRT	Total use of nonrenewable primary energy resources	1732	MJ, lower calorific value
SM	Use of secondary material	0	MJ, lower calorific value
RSF	Use of renewable secondary fuels	0	MJ, lower calorific value
NRSF	Use of nonrenewable secondary fuels	0	MJ, lower calorific value
FW	Use of net fresh water	1	m <sup>3</sup>

Output Flows and Waste Categories				
Parameter	Parameter	Value	Unit	
HWD	Hazardous waste disposed	0	kg	
NHWD	Non-hazardous waste disposed	24	kg	
RWD	Radioactive waste disposed	0	kg	
CRU	Components for re-use	0	kg	
MFR	Materials for recycling	3	kg	
MER	Materials for energy recovery	0	kg	
EEE	Exported energy	0	MJ, lower calorific value	



**Chesapeake™ K-1722** Vitreous Sanitary Ceramic Ware



#### Interpretation

Due to the high degree of value add within the vitreous product manufacturing process, the Kohler Operations life cycle stage drives most of the environmental impact categories for vitreous ceramic sanitary ware. Exceptions are products that control water flow rate, such as toilet tanks and one-piece toilets, which will see these consumer use phase impacts dominate the product life cycle.

Manufacturing impacts are primarily driven by energy (natural gas and electricity) use. Therefore, projects that improve energy efficiency have been and will continue to be a primary area of focus. Hardware accessories, especially those that contain metals such as brass and steel, also carry a greater contribution toward overall product environmental impact. Mass reduction and material substitution are areas of focus within the supplier operations portion of the product life cycle.

Where applicable, water use reduction efforts will see the greatest return on investment due primarily to the associated reduction in energy required to pump and treat this water. These efforts must be balanced against the product and product system's capacity to operate effectively when less water is available as a motive force.

#### References

<ul> <li>PCR Part A</li> </ul>	UL Environment and Institut Bauen und Umwelt e.V., Königswinter (pub.): Product Category Rules for Construction Products from the range of Environmental Product Declarations of Institut Bauen und Umwelt (IBU), Part A: Calculation Rules for the Life Cycle Assessment and Requirements on the Background Report. July 2014, version 1.3
PCR Part B	UL Environment and Institut Bauen und Umwelt e.V. (IBU). Product Category Rules Part B: Requirements on the Environmental Product Declaration for Sanitary ceramics.
<ul> <li>SimaPro 8.3</li> </ul>	PRé Consultants. SimaPro Life Cycle Assessment version 8.3 (software).
<ul> <li>ISO 14025</li> </ul>	ISO 14025:2011-10, Environmental labels and declarations — Type III environmental declarations — Principles and procedures.
<ul> <li>ISO 14040</li> </ul>	ISO 14040:2009-11, Environmental management — Life cycle assessment — Principles and framework.
<ul> <li>ISO 14044</li> </ul>	ISO 14044:2006-10, Environmental management — Life cycle assessment — Requirements and guidelines.
• EN 15804	EN 15804:2012-04: Sustainability of construction works — Environmental Product Declarations — Core rules for the product category of construction product
<ul> <li>WaterSense®</li> </ul>	US EPA, Office of Wastewater Management http://www.epa.gov/watersense
• ULE 2013	UL Environment, General Program Instructions, 2013.

