

# Iron/Impressions®

Vanity-top Bathroom Sink K-3048-1

### **Features**

- Single faucet hole.
- Round basin.
- Combines with standard 24-inch vanities to create a complete sink.

### Material

KOHLER® enameled cast iron.

## Installation

Vanity top.

# **Recommended Products/Accessories**

K-9018 P-Trap



# Codes/Standards

ASME A112.19.1/CSA B45.2

# Lifetime Limited Warranty for KOHLER® Cast Iron Components

See website for detailed warranty information.

### **Available Colors/Finishes**

Color tiles intended for reference only.

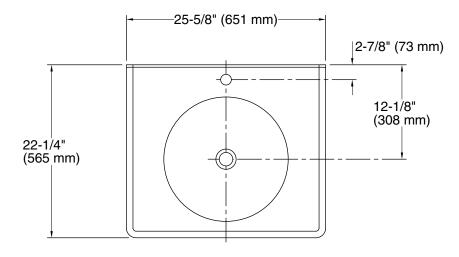
Color	Code	Description
	0	White
	FF	Sea Salt™
	96	Biscuit
	NY	Dune
	95	Ice™ Grey
	FT	Basalt
	KA	Black 'n Tan
412	7	Black Black™
	GRL	Grey Lavender
140	DGB	Indigo Blue
	KD	Vapour™ Indigo
	PLM	Black Plum

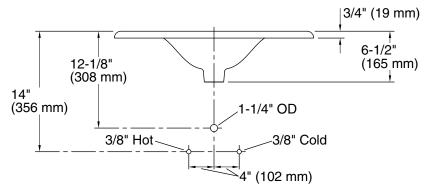


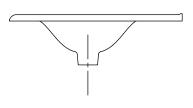


# Iron/Impressions®

Vanity-top Bathroom Sink **K-3048-1** 







## **Technical Information**

All product dimensions are nominal.

Bowl configuration: Single

Installation: Vanity top/ITB

Bowl area (Only): Diameter: 16" (406 mm)

Water depth: 4-1/2" (114 mm)

Number of deck holes: 1

Faucet hole(s): 1-3/8" (35 mm)
Drain hole: 1-3/4" (44 mm)

#### **Notes**

Install this product according to the installation instructions.

NOTE: When selecting a faucet for this lavatory, ensure the faucet has a spout reach of 4-1/2" (114 mm) to 5" (127 mm) and has a spout height

of 3" (76 mm) to 6" (152 mm).

Product does not have an overflow.

