# **MOEN**<sup>®</sup>

## Specifications

#### FAUCET DESCRIPTION

- · Manual mechanical Mixing Valve to temper water
- 3/8" compression fittings

#### **OPERATION**

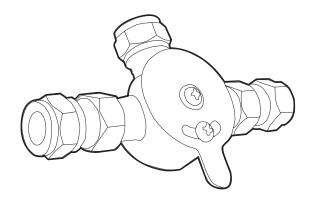
- Use one Mixing Valve per faucet
- Loosen phillips head screw above lever tab. Turn tab clockwise for colder. Turn tab counter clockwise for hotter. Tighten Phillips screw above tab when desired temperature is reached.
  Install Mixing Valve below faucet inlet
- VALVES
- In-line check valve included

#### **STANDARDS**

• Third party certified to meet NSF 61/9 & 372

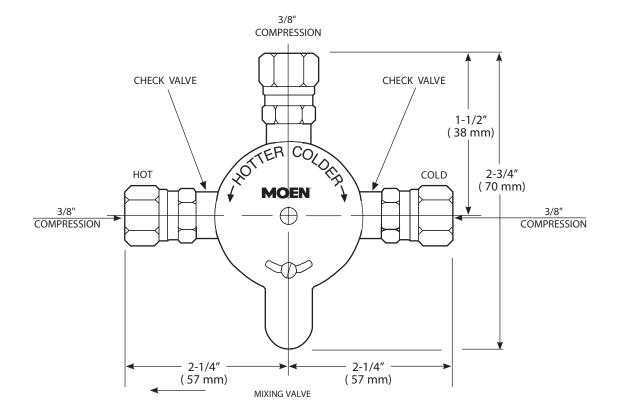
#### WARRANTY

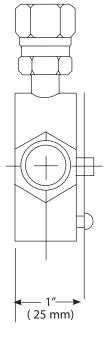
• Warranted for 5 years against material or manufacturers defects.



**Mechanical Mixing Valve** 

Model: 104424





### CRITICAL DIMENSIONS