# DC2030D4 Main Line Framed Cabinet - Specification Sheet

# Features

- 4 frame profiles in 7 finishes
- Quiet close Safeseal® Gasket
- Mirrored interior with 3 adjustable glass shelves
- Non-electric cabinets can be installed with left or right opening
  Includes installation hardware for recess mounting
- Can be recessed or surface mounted (kit required)

### Construction

- Satin anodized aluminum body
- 3 mirror design rear of cabinet and both sides of door
- Blum 130° self-closing hinges
- $\bullet$  Safeseal  ${\scriptstyle\scriptscriptstyle \circledcirc}$  Gasket with sealed corners on cabinet body
- Adjustable shelving at 2" (51 mm) increments
- Electric Option Cabinet: Standard knock out for 1/2" (13 mm) cable connector
  - Wired internally Front access serviceability

# **Codes/Standards Applicable**

• Electric Option Models are ETL certified to: UL 962 CSA Standard C22.2 No. 68

# Dimensions

**Height:** 30-1/16" (764 mm) **Width:** 19-3/8" (492 mm)

**Maximum Depth:** 5-1/8" (130 mm) Surface, 1-3/8" (35 mm) Project from wall when recessed

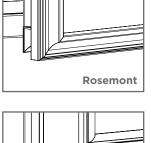
### Options

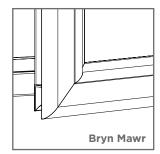
# • Left or Right hand hinged

- Electric option
- Other widths / heights / depths available
- All Main Line Framed Cabinets can be paired with Main Line
- Sconces Reference when ordering DLFML## or Decorative Glass Sconces - Reference when ordering DLFDG####

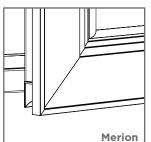
# Installation Options

Recessed Mount - Rough Opening - 29-1/4" H x 18-1/2" W x 4" D (743 mm H x 470 mm W x 102 mm D) Surface Mount - Reference Surface Mount Kit when ordering MSMK30D4P - Plain Mirror Kit MSMK30D4## - Decorative Kit





(Merion Option Shown)





See page 2 for frame dimensions.

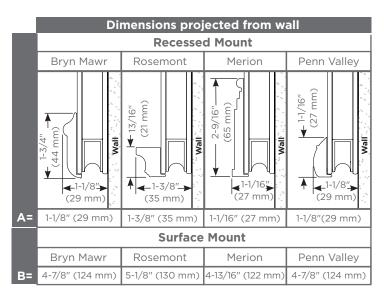
Model Number Key								
Decorative	Cabinet	Width	Height	Depth	Frame Style	Interior Color	Hinge Side and Electric Option	Finish/Color
D	С	20"	30″	D4	RM = Rosemont BM = Bryn Mawr PV = Penn Valley ME = Merion	G = Classic Gray	Blank = Left/Right Non Electric LE = Left with Electric RE = Right with Electric	70 = Satin Nickel 71 = Brushed Nickel 74 = Brushed Black 75 = Brushed Bronze 76 = Chrome 77 = Polished Nickel 79 = White

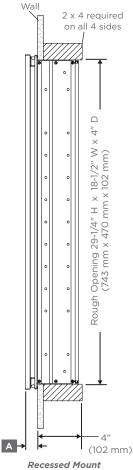
# **Optional Electrical System**

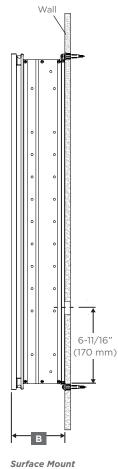
- Includes one 15A 110VAC (2 plugs)
- Field wire location as shown in drawing
- $\circ$  1/2" conduit (Ø 7/8" actual) electrical knockout location shown below

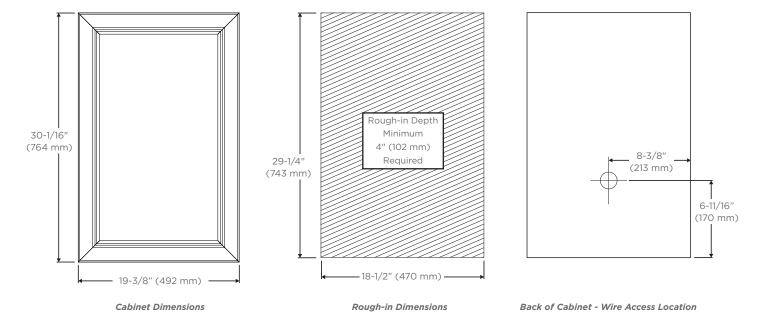
# **Optional Accessories**

- Safety Lock Box SLB
- Glass Bins
- Pull-out Magnifying Mirror POMM
- Swing out Magnifying Mirror SOMM
- Push-to-open Kit









DC2030D4 - Specification Sheet Page 2 of 2 229-1037\_rA Robern, Inc | 701 N. Wilson Ave. | Bristol, PA 19007