

DC2440D4 Main Line Framed Cabinet - Specification Sheet

Features

- 4 frame profiles in 7 finishes
- Quiet close Safeseal® Gasket
- Mirrored interior with 4 adjustable glass shelves
- · Non-electric cabinets can be installed with left or right opening
- Includes installation hardware for recess mounting
- Can be recessed or surface mounted (kit required)

Construction

- · Satin anodized aluminum body
- 3 mirror design rear of cabinet and both sides of door
- Blum 130° self-closing hinges
- Safeseal® Gasket with sealed corners on cabinet body
- Adjustable shelving at 2" (51 mm) increments
- Electric Option Cabinet: Standard knock out for 1/2" (13 mm) cable connector Wired internally - Front access serviceability

Codes/Standards Applicable

• Electric Option Models are ETL certified to: UL 962 CSA Standard C22.2 No. 68

Dimensions

Height: 39-1/2" (1003 mm) **Width:** 23-3/8" (594 mm)

Maximum Depth: 5-1/8" (130 mm) Surface, 1-3/8" (35 mm) Project

from wall when recessed

Options

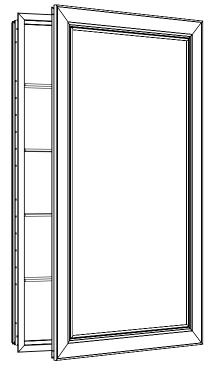
- Left or Right hand hinged
- Electric option
- Other widths / heights / depths available
- All Main Line Framed Cabinets can be paired with Main Line Sconces - Reference when ordering DLFML## or Decorative Glass Sconces - Reference when ordering DLFDG####

Installation Options

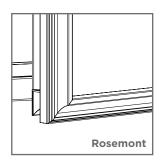
Recessed Mount - Rough Opening - 38-5/8" H x 22-1/2" W x 4" D (981 mm H x 572 mm W x 102 mm D)

Surface Mount - Reference Surface Mount Kit when ordering

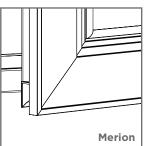
MSMK40D4B - Beveled Mirror Kit MSMK40D4P - Plain Mirror Kit MSMK40D4## - Decorative Kit

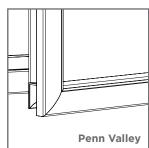


(Merion Option Shown)









Bryn Mawr

See page 2 for frame dimensions.

Model Number Key									
Decorative	Cabinet	Width	Height	Depth	Frame Style	Interior Color	Hinge Side and Electric Option	Finish/Color	
D	С	24"	40"	D4	RM = Rosemont BM = Bryn Mawr	G = Classic Gray	Blank = Left/Right Non Electric LE = Left with Electric	70 = Satin Nickel 71 = Brushed Nickel	
					PV = Penn Valley ME = Merion		RE = Right with Electric	74 = Brushed Black 75 = Brushed Bronze	
					ME - Merion			76 = Chrome	
								77 = Polished Nickel 79 = White	

Page 1 of 2 USA/Canada: 1.800.877.2376 229-1041_rA_032416 www.robern.com

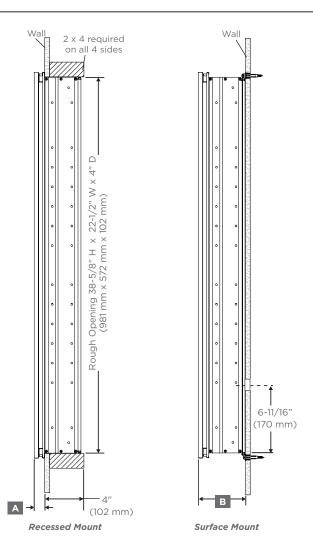
Optional Electrical System

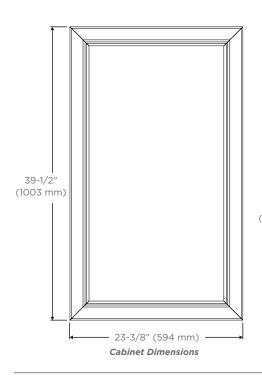
- Includes one 15A 110VAC (2 plugs)
- Field wire location as shown in drawing
- 1/2" conduit (Ø 7/8" actual) electrical knockout location shown below


Optional Accessories

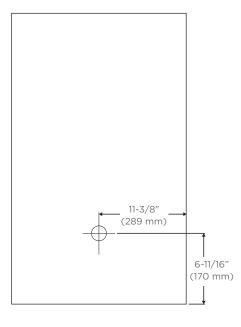
- Safety Lock Box SLB
- Glass Bins
- Pull-out Magnifying Mirror POMM
- Swing out Magnifying Mirror SOMM
- Push-to-open Kit

	Dimensions projected from wall									
	Recessed Mount									
	Bryn Mawr	Rosemont	Merion	Penn Valley						
	1-3/4" (44 mm) (50 mm) (1-3/4" walk	(21 mm) (21 mm) (35 mm)	(65 mm) (70 mm)	(27 mm) (27 mm) (27 mm) (27 mm)						
A=	1-1/8" (29 mm)	1-3/8" (35 mm)	1-1/16" (27 mm)	1-1/8"(29 mm)						
	Surface Mount									
	Bryn Mawr	Rosemont	Merion	Penn Valley						
B=	4-7/8" (124 mm)	5-1/8" (130 mm)	4-13/16" (122 mm)	4-7/8" (124 mm)						









Back of Cabinet - Wire Access Location