

# VM24H2D18P Cartesian™ - Specification Sheet

# **Features**

- Modular Vanity Build arrays both stacked and ganged
- Mates to both H1D18 (7.5" high) & H2D18 (15" high) Series
- Handleless ergonomic continuous drawer
- Plumbing drawer to allow clearance for drain
- · Includes:
  - 1 glass center bin
  - 2 fully adjustable glass drawer dividers

# Construction

- All aluminum and glass construction designed for disassembly and recycle, aluminum structural frame and drawer sides, glass drawer fronts, and safety backed glass drawer bottom
- Heavy duty, full extension, soft close drawers slides
- Constructed for wall hanging loads with stone tops
- Glass fronts and optional side kits are replaceable
- Includes installation hardware using secure structural bolts
- Glass side kits sold separately

#### **Codes/Standards Applicable**

- Night Light Option is ETL certified to:
  - UL 2108
  - CSA Standard C22.2 No. 12
- Electric outlet accessory is ETL certified to:
  - UL 1363
  - CSA Standard C22.2 No. 21

### **Dimensions**

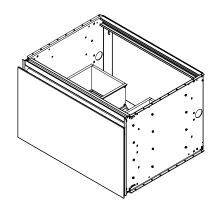
Height: 15" (381 mm)

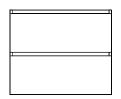
Width: 24-1/8" (613 mm) - with side kits installed

Depth: 18-3/4" (476 mm)

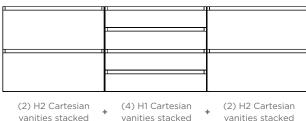
# **Configurable Options**

- · Choice of split plumbing or full width drawer
- Integrated LED night light (L) Light bar built into top frame provides drawer illumination
- Glass finish options: Mirror, patterned glass, and back painted glass - gloss or matte
- Other widths available 12" (308 mm) / 30" (765 mm) / 36" (918 mm)
- 7-1/2" (191 mm) drawer height available H1
- Larger depth available 21-3/4" (552 mm) D21
- In-drawer electrical outlets





Two H2 - 15" (381 mm) Cartesian vanities stacked Total height 30" (762 mm)



	Г		7	
(2) H2 Cartesian vanities stacked	+	(4) H1 Cartesian vanities stacked	+	(2) H2 Cartesi vanities stack

Vanity	Cartesian	Width	Height	Depth	Drawer Style	Glass Finish	Night Light
V	М	24"	H2 = 15"	D18 = 18-3/4"	P = Plumbing	10 = Mirror 11 = Tinted Gray Mirror 12 = Satin Bronze 19 = Satin White 20 = Black 21 = White 22 = Beach 23 = Ocean 24 = Smoke Screen 25 = Silver Screen 26 = Matte White 27 = Matte Gray 28 = Matte Black 60 = Reeded White 61 = Reeded Brass	N = Base Unit L = 5000K S = Selectable 2700K / 4000k

#### **Electrical System**

- Night light option 12VDC plug-in transformer
   Locate wall outlet as per installation instructions 209-1232
- In-drawer 3 outlet and switch box option plug-in cord Locate wall outlet as per installation instructions 209-1232 120VAC 20A outlet - GFCI protected

#### Add-On Accessories

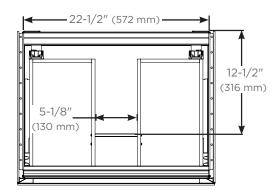
- Insert Plumbing Drawer (VADRAWER24P)
- Insert Full Drawer (VADRAWER24X)
- In drawer electrical outlets (VAELECTRIC18)
- Assorted glass bins:
  - Divided storage (GLASSBIN6.38)
- Small (GLASSBIN3.25)
- Medium (GLASSBIN5.25)
- Large (GLASSBIN8.5)
- Robern Engineered Stone Tops and porcelain sink available

# **Modular Kits**

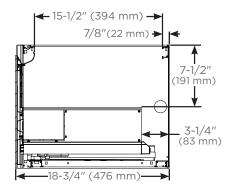
# Available in 4 heights (based on final configuration)

- Side kits (Single):
  - 7-1/2" (VM1SKH1D18##)
  - 22-1/2" (VM1SKH3D18##)
- Side kits (Pair):
  - 7-1/2" (VM2SKH1D18##)
  - 22-1/2" (VM2SKH3D18##)
- Ganging kits:
  - 7-1/2" (VMGKITH1)
  - •22-1/2" (VMGKITH3)
- Alcove finishing kits:
  - 7-1/2" (VMAKITH1)
  - 22-1/2" (VMAKITH3)

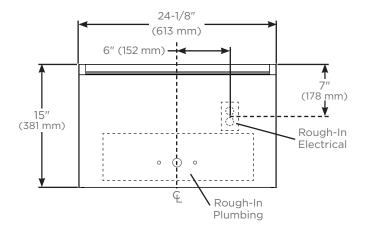
- 15" (VM1SKH2D18##)
- 30" (VM1SKH4D18##)
- 15" (VM2SKH2D18##)30" (VM2SKH4D18##)
- 15" (VMGKITH2)
- 30" (VMGKITH4)
- 15" (VMAKITH2)
- 30" (VMAKITH4)



Top view for plumbing and sink clearance



Side views for plumbing and sink clearance with door front



Front view with side kits

# **Installation Notes**

# Install this product according to the installation guide 209-1232.

- The Robern Engineered Stone Tops and porcelain sinks are recommended for this vanity.
- · Special site preparation is required. Wall bracing and Robern supplied hardware are recommended.
- If a sink will be installed, the plumbing must be roughed into the plumbing cutout area of the vanity. Refer to the sink rough-in and the vanity rough-in for proper placement. The water supply and drain lines must be installed before installing the vanity.

