Undercounter Lavatory

FEATURES

- 19-11/16"x 13-3/4"
- Optional CEFIONTECT® ceramic glaze prevents debris and mold from sticking to ceramic surfaces, leading to fewer chemicals and less water in cleaning
- Rear overflow
- ADA compliant
- Vitreous china
- Mounting assembly complete with installation template and mounting screw set for wood countertops
- THU410 is required for marble/granite type counter top installation and must be purchased separately

MODELS

- LT546G
 With CEFIONTECT glazing (#01, #03, #11, #12)
- LT546
 Without CEFIONTECT glazing (#51 only)

COLORS/FINISHES

- #01 Cotton
 - #03 Bone
 - #11 Colonial White
 - #12 Sedona Beige
 - #51 Ebony (not available with CEFIONTECT)

CODES/STANDARDS

- Meets and exceeds ASME A112.19.2/CSA B45.1
- Certifications: IAPMO(cUPC), State of Massachusetts, City of Los Angeles, and others
- Meets ADA guidelines and ANSI A117.1
 requirements when countertop is installed 864mm
 (34") from finished floor and lavatory is installed
 205mm (8-1/8") minimum from front edge.
- Complies with CA Prop 65 warning requirements









PRODUCT SPECIFICATION

The undercounter lavatory shall be made of vitreous china. Lavatory shall be 19-11/16" in length and 13-3/4" in width. Product shall be with overflow and lavatory shall include mounting assembly and be ADA compliant. Lavatory model LT546G shall have CEFIONTECT ceramic glaze. Lavatory shall be TOTO Model LT546_____.

Undercounter Lavatory

SPECIFICATIONS

Waste 1-1/4" O.D.
Size 21-5/8"W x 15-3/4"D

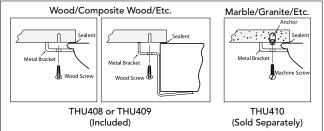
Basin
Warranty
Hear Limited Warranty

Material Vitreous chinaShipping Weight 20.8 lbs.

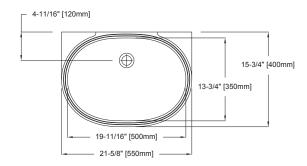
• Shipping Dimensions 22-5/8"W x 17"L x 9-5/8"H

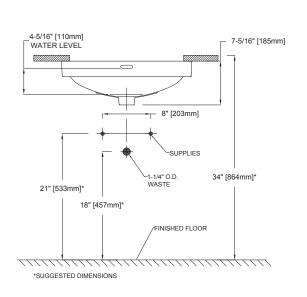
INSTALLATION NOTES

Mounting Hardware



DIMENSIONS





ADA COMPLIANCE CHECK 24" [610mm] 11" [279mm]* 1" [25mm] 8" [203mm] ANAX. 27" [686mm] 6" [152mm] 9" [229mm]



These dimensions and specifications are subject to change without notice