# Single-Handle Freestanding Tub Filler

#### **FEATURES**

- Solid brass construction
- Ceramic disk valve cartridge
- Handshower with 60" PVC hose included
- Floor-mount tub filler
- Handshower shall have a maximum flow rate of 2.5 GPM (9.5 LPM)

#### **COLORS/FINISHES**

- #CP Polished Chrome
- #BN Brushed Nickel
- #PN Polished Nickel

# CODES/STANDARDS

- Meets or exceeds ASME A112.18.1/CSA B125.1
- Certifications: IAPMO(cUPC), State of Massachusetts, and others
- Code Compliance: UPC, IPC, NSPC, NPC Canada, and others



#### PRODUCT SPECIFICATION

Tub filler shall have a solid brass construction. Product shall have a ceramic disk valve cartridge. Product shall be floor mounted. Product shall include a handshower with 60" PVC hose. Product shall be TOTO Model TB100SF#\_\_\_\_.



# Single-Handle Freestanding Tub Filler

# **SPECIFICATIONS**

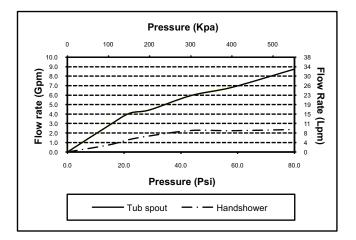
Warranty
Lifetime Limited Warranty

(Residential Use)

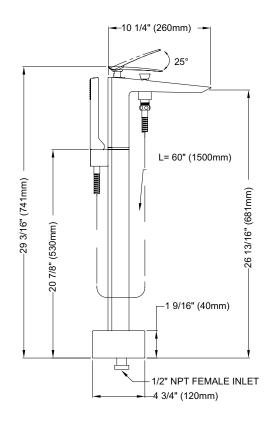
One Year (Commercial Use)

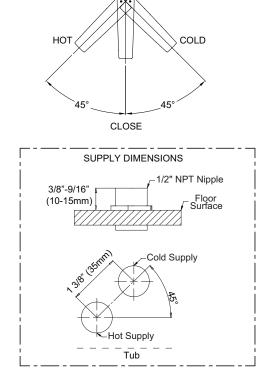
Material BrassShipping Weight 24.7 lbs.

Shipping Dimensions 31-1/2"L x 16"W x 8"H



# **DIMENSIONS**







These dimensions and specifications are subject to change without notice