TL220DDH12

Vivian Alta® Widespread Lavatory Faucet with Cross Handles

FEATURES

- WaterSense certified low-flow 1.2 gpm (4.5 lpm) faucet
- Brass construction
- Ceramic disk valve cartridges
- Accommodates 6"-12" spread
- Metal pop-up drain assembly included
- Cross handles



- #CP Polished Chrome
- #BN Brushed Nickel
- #PN Polished Nickel



CODES/STANDARDS

- Complies with federal and state statutes as lead-free
- Meets or exceeds ASME A112.18.1/CSA B125.1, NSF 61-9
- Certifications: IAPMO(cUPC), EPA WaterSense, State of Massachusetts and others
- Code Compliance: UPC, IPC, NSPC, NPC Canada, and others
- Legislative compliance: California AB1953, Vermont S.152 & Maryland HB. 372, California Green Building Code, City of Los Angeles Water Efficiency Ordinance
- Contains a weighted average of 0.25% lead or less





PRODUCT SPECIFICATION

The widespread lavatory faucet shall have a maximum flow rate of 1.2 gpm (4.5 lpm). Product shall have cross handles. Product shall have a brass construction. Product shall have ceramic disk valve cartridges. Product shall accomodate 6"-12" spread. Product shall include metal pop-up drain assembly. Product shall be **TOTO Model TL220DDH12#**

Vivian Alta® Widespread Lavatory Faucet with Cross Handles

SPECIFICATIONS

• Warranty Lifetime Limited Warranty

(Residential Use)

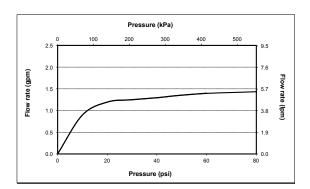
One Year (Commercial Use)

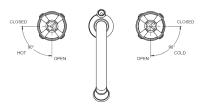
Material Brass

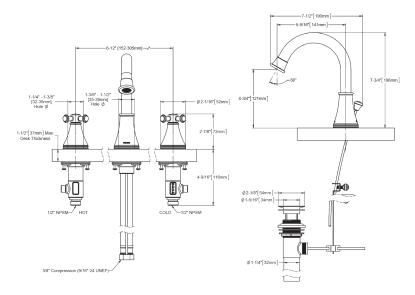
• Shipping Dimensions: 11-1/4" x 8-1/4" x 6"

• Shipping Weight: 8.1 lbs.

• Maximum Flow Rate: 1.5 gpm (5.7 lpm)









These dimensions and specifications are subject to change without notice